



- Built-in digital thermostat and large backlit display
- Control your comfort with simple buttons and Night/Away settings
- Enjoy ultra-quiet operation of the variable speed fan
- Keep the air circulating year-round with the fan-only mode
- Install easily and without damaging the heater—smart sensor detects your voltage
- Tamperproof settings let you lock in minimum and maximum temperature points
- Easily replace Com-Pak series heaters with the Energy Plus it fits existing Com-Pak wall cans
- Rest easy—includes hightemperature safety shutoff feature



cadetheat.com 855.CADET.US Vancouver, Washington The smart choice for your comfort and your wallet, the Energy Plus uses up to 30% less energy than regular wall heaters. Say goodbye to temperature swings—intelligent controls and auto adjusting fan speed maintain room temperature within one degree. And control your comfort with a simple, built-in, backlit digital thermostat.

ARCHITECTURAL - ENGINEERING INFORMATION

Fan forced up flow electric air heaters are ETL listed, factory field rated for multi-watt (120V/208V/240V) installations, 1600 watts at 240 volt, 1500 watts at 208 volt and 1000 watts at 120 volt. The wall mounting can for this heater is a 20-gauge sheet steel with six electrical knockouts and 22 cubic inches for a wiring compartment, and finished with a powder coat paint system. The proportional fan and heat operation automatically adjusts fan speed and wattage output from 1600 watts to 200 watts (240v power) depending on heat loss within the space. A two stage centrifugal blower is driven by an impedance protected motor. The motor is totally isolated from the heating chamber. Unit is equipped with a fan only mode for air circulation. The air flow rate is 18 to 44 cfm. Element construction is a coiled nichrome heating wire sealed in a steel sheath with steel fins brazed to the sheath. Heating unit includes a 16-amp rating at 240V, high temperature manual reset limit switch. Unit is protected from over-voltage use. Each complete heater is of unitized construction and attach to the wall can with a single screw and is self-contained and completely separate from the wall mounting can. Metal grill is of one piece, 22-gauge steel construction, and finished with a powder coat paint system. On board digital controller provides automatic regulation to prevent over-voltage, independent control of motor and heating element to optimize comfort and minimize energy use, motor soft-start, and in-rush current limiting. The controls include a one-button set back operation that is adjustable for night or away mode, and a maximum and minimum lock feature.







TECHNICAL INFORMATION

CADET INVITING WARMTH

UL safety standards require the heater to be placed a minimum distance of 6 inches (15.2 cm) from adjacent surfaces and 4-1/2 inches (11.4 cm) from the floor. Cadet recommends a 12-inch clearance from all surfaces for longer and cleaner performance. A 3-foot (91.44 cm) minimum clearance is required for furniture or other objects placed directly in front of the heater. Install vertically. This heater is not approved for horizontal or ceiling installation. Electric wall heaters and thermostats work best when installed on an inside wall. We recommend installing the heater assembly after walls are finished. Heater must be cleaned every six months minimum.

ORDERING INFORMATION

The Energy Plus fits pre-existing vertically mounted wall cans for the Com-Pak Series heaters and for the following models: C, CB, CM, CS, FX, X. This model cannot be used to replace Com-Pak heaters installed in FW and RB model wall cans.

All heaters include a high performance built-in digital thermostat—a wall thermostat may not be used to control this heater. Temperature range: 40°F to 85°F.

Available in white only.

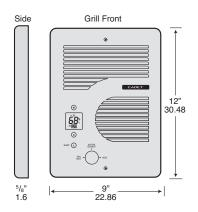
ENERGY PLUS

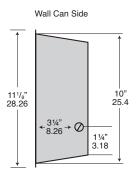
Grill: $9"W \times 12"H \times 5/8"D$ • Rough-in: $8"W \times 10-1/4"H \times 4"D$ Heater assemblies require CC wall can and grill kit

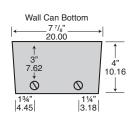
PART	MODEL	DESCRIPTION	WATTS	VOLTS	AMPS	BTUS	WT/LBS
65201	CEC163TW	Complete unit with controller, wall can and grill	1000/1600/1500	120/240/208	8.3/6.7/7.2	3415/5460/5120	8.1
65203	CE083T	Heater assembly multi-volt with controller	500/800/750	120/240/208	4.2/3.3/3.6	1710/2730/2560	5
65204	CE163T	и	1000/1600/1500	120/240/208	8.3/6.7/7.2	3415/5460/5120	5.2
65250	CEGW	Grill kit for model CE, white					1.5

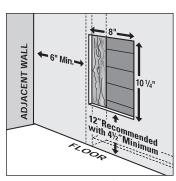
WALL HEATER ACCESSORIES (MODEL CE)

PART	MODEL	DESCRIPTION	WT/LBS
67061 67060	CC CC10	Wall can for model CS, single or 10-pack	2.8 22.5
06395	CS4MW	Surface mount adapter for model CS,	3.5
67105	CAMW	Adapter plate for model CS, 18-1/2" w x 22"h, white or almond	3.5
67115	SAMW	Adapter plate for model CS, 12"w x 21-1/4"h, white or almond	2









ROUGH-IN: 8"W x 10-1/4"H x 4"D